Legislative Appropriations Request

For Fiscal Years 2022 and 2023

Submitted to the

Office of the Governor, Budget Division,

and the Legislative Budget Board

by

Table of Contents

| Administrator's Statement | 1 |
|---|----|
| Organizational Chart | 2 |
| Certificate of Dual Submissions | 10 |
| Schedule 2.A. Summary of Base Request by Strategy. | 11 |
| Schedule 2.B. Summary of Base Request by Method of Finance. | 13 |
| Schedule 2.F. Summary of Total Request by Strategy. | 15 |
| Schedule 3.A. Strategy Request | 17 |
| Schedule 3C: Group Insurance Data Elements | 24 |
| Schedule 6.G: Homeland Security Funding Schedule. | 27 |

Administrator's Statement

87th Regular Session, Agency Submission, Version 1 Automated Budget and Evaluation System of Texas (ABEST)

964 Trinity Valley Community College

Formula Funding

Trinity Valley Community College respectfully supports the \$1.83 submitted by the Texas Association of Community Colleges (TACC) in its letter to the Legislative Budget Board and the Governor's Office, Budget Division. State support remains critical to the district as it continues to fulfil its statutory role and mission to offer vocational, technical, and academic courses for certification or associate degrees. Together with Texas' other 49 community college districts, we will continue do much of the heavy lifting in the state's efforts to achieve the 60X30TX plan. State support will further be necessary to help address costs related to mitigating the effects of the pandemic, including transitioning to distance education, providing for personal protective equipment, and safely delivering the required in-person instruction essential for students in healthcare and other technical/vocational programs.

In response to the economic downturn resulting from the COVID-19 pandemic, Texas community colleges began developing a workforce initiative aimed at providing low or no-cost short-term workforce training leading to high-demand credentials to Texans whose employment and/or academics had been recently disrupted. Trinity Valley Community College respectfully supports the \$50M exceptional item request submitted by TACC in support of this statewide workforce initiative, funded in the amount of \$1M per college district for the 2022-23 biennium.

Background Checks

Background checks are conducted on all security-sensitive positions as permitted by the Texas Government Code, Section 411.094 and Texas Education Code, Section 61.003(8) and consistent with the college's human resources policies and procedures. All TVCC positions are security sensitive and require a criminal background check. In addition, the college conducts background checks on all students who apply for housing in TVCC residence halls as permitted by the Texas Government Code, Section 411.0945.

Governing Board

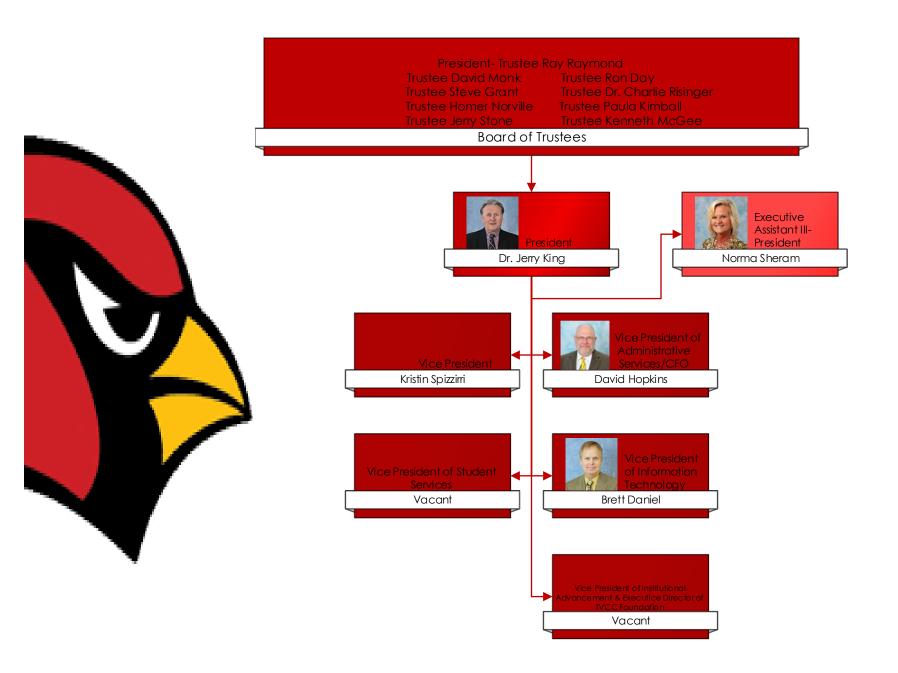
Ron Day: Mabank May, 2018 - June, 2024 Steve Grant: Athens May, 2014 - June, 2026

Paula Kimball: Seven Points May, 2018 - June, 2024 Kenneth McGee: Athens May, 2014 - June, 2026 David Monk: Chandler May, 2018 - June, 2024 Homer Norville: Kaufman May, 2016 - June, 2022 Ray Raymond: Kaufman May, 2014 - June, 2026 Charlie Risinger: Terrell May, 2016 - June, 2022 Jerry Stone: Malakoff May, 2016 - June, 2022

Trinity Valley Community College Organizational Chart

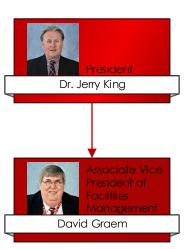


Executive Team

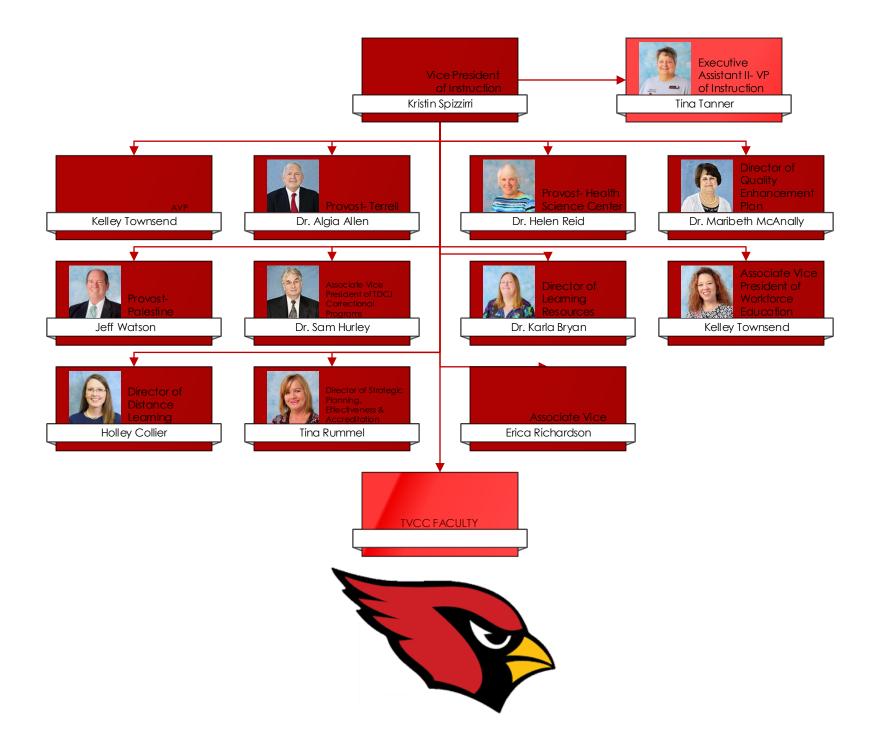


President

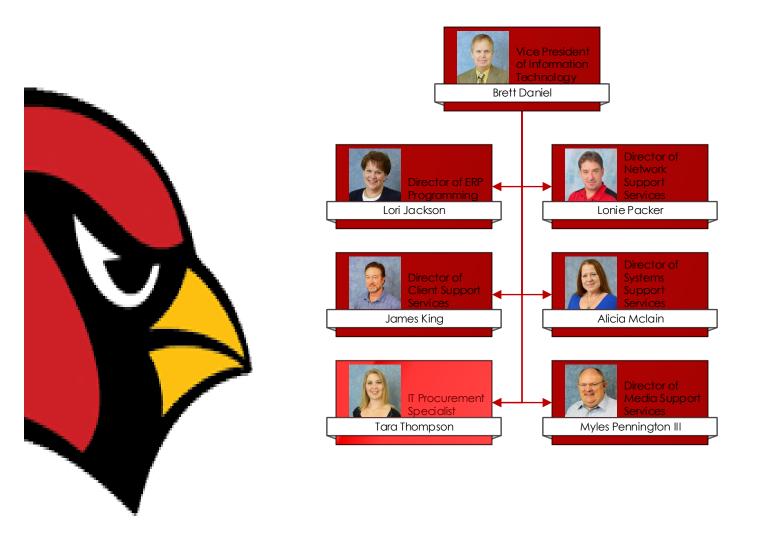




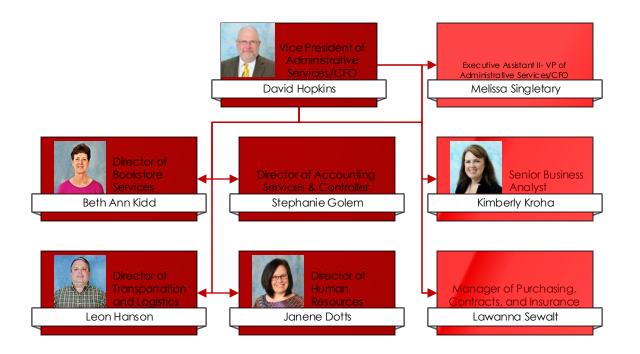
Vice President of Instruction



Vice President of Information Technology

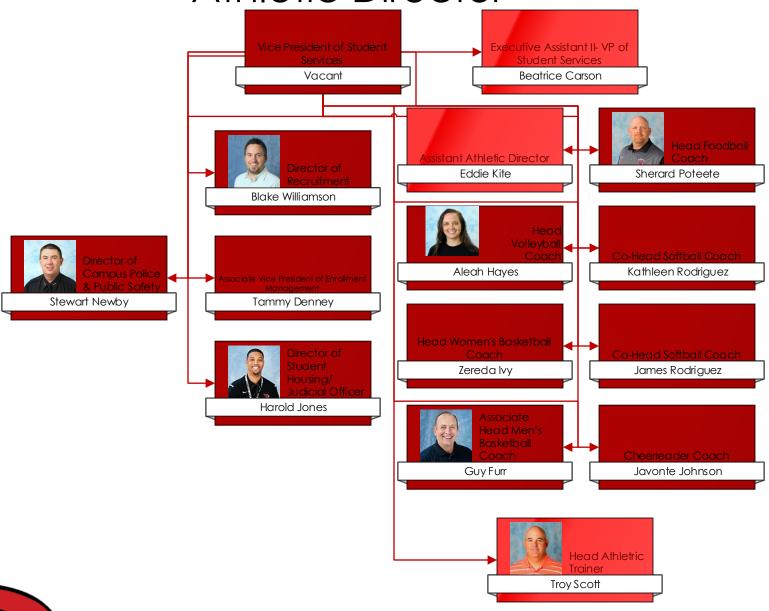


Vice President of Administrative Services/CFO

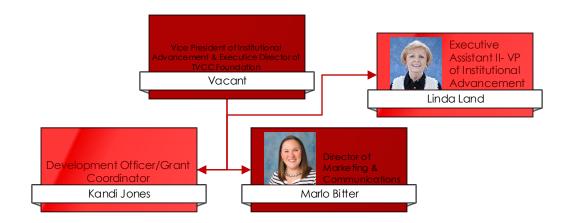




Vice President of Student Services/ Athletic Director



Vice President of Institutional Advancement







CERTIFICATE

Agency Name _Trinity Valley Community College_

| | This is to certify that the information contained in the agency Legislative Appropriation Request filed with the Legislative Budget Board (LBB) and the Office of the Governor, Budget Division, is accurate to the best of my knowledge and that the electronic submission to the LBB via the Automated Budget and Evaluation System of Texas (ABEST) and the PDF file submitted via the LBB Document Submission application are identical. | | | | | | |
|---|--|--|--|--|--|--|--|
| | Additionally, should it become likely at any time that unex the LBB and the Governor's office will be notified in writin (2020-21 GAA). | | | | | | |
| | Chief Executive Officer or Presiding Judge Signature | Board or Commission Chair Ray Lbymond Signature | | | | | |
| | Jerry King Printed Name | Ray Raymond Printed Name | | | | | |
| | President Title 9-16-2020 Date | Board of Trustees President Title 9-16-2020 Date | | | | | |
| - | Chief Financial Officer Signature | | | | | | |
| | David Hopkins Printed Name | | | | | | |
| | VP of Administrative Services & Chief Financial Officer Title | | | | | | |
| | | | | | | | |

87th Regular Session, Agency Submission, Version 1

Automated Budget and Evaluation System of Texas (ABEST)

| Goal / Objective / STRATEGY | Exp 2019 | Est 2020 | Bud 2021 | Req 2022 | Req 2023 |
|---|--------------|--------------|--------------|----------|----------|
| 1 Provide Instruction | | | | | |
| 1 Provide Administration and Instructional Services | | | | | |
| 1 CORE OPERATIONS (1) | 680,406 | 680,406 | 680,406 | 0 | 0 |
| 2 SUCCESS POINTS (1) | 1,118,273 | 1,373,732 | 1,373,732 | 0 | 0 |
| 3 CONTACT HOUR FUNDING (1) | 9,935,885 | 9,872,679 | 9,872,678 | 0 | 0 |
| TOTAL, GOAL 1 | \$11,734,564 | \$11,926,817 | \$11,926,816 | \$0 | \$0 |
| TOTAL, AGENCY STRATEGY REQUEST | \$11,734,564 | \$11,926,817 | \$11,926,816 | \$0 | \$0 |
| TOTAL, AGENCY RIDER APPROPRIATIONS REQUEST* | | | | \$0 | \$0 |
| GRAND TOTAL, AGENCY REQUEST | \$11,734,564 | \$11,926,817 | \$11,926,816 | \$0 | \$0 |
| METHOD OF FINANCING: | | | | | |
| General Revenue Funds: | | | | | |
| 1 General Revenue Fund | 11,734,564 | 11,926,817 | 11,926,816 | 0 | 0 |
| SUBTOTAL | \$11,734,564 | \$11,926,817 | \$11,926,816 | \$0 | \$0 |
| TOTAL, METHOD OF FINANCING | \$11,734,564 | \$11,926,817 | \$11,926,816 | \$0 | \$0 |

^{(1) -} Formula funded strategies are not requested in 2022-23 because amounts are not determined by institutions.

87th Regular Session, Agency Submission, Version 1

Automated Budget and Evaluation System of Texas (ABEST)

964 Trinity Valley Community College

Goal / Objective / STRATEGY Exp 2019 Est 2020 Bud 2021 Req 2022 Req 2023

^{*}Rider appropriations for the historical years are included in the strategy amounts.

2.B. Summary of Base Request by Method of Finance

87th Regular Session, Agency Submission, Version 1

Automated Budget and Evaluation System of Texas (ABEST)

| Agency code: 964 | Agency name: Trinity Valle | ey Community College | | | |
|--|----------------------------|----------------------|--------------|----------|----------|
| IETHOD OF FINANCING | Exp 2019 | Est 2020 | Bud 2021 | Req 2022 | Req 2023 |
| GENERAL REVENUE | | | | | |
| 1 General Revenue Fund | | | | | |
| REGULAR APPROPRIATIONS | | | | | |
| Regular Appropriations from MOF Table (201 | 8-19 GAA) \$11,734,564 | \$0 | \$0 | \$0 | \$0 |
| | \$11,734,304 | \$0 | φU | \$0 | \$0 |
| Regular Appropriations from MOF Table (202 | | | | | |
| | \$0 | \$11,926,817 | \$11,926,816 | \$0 | \$0 |
| OTAL, General Revenue Fund | | | | | |
| | \$11,734,564 | \$11,926,817 | \$11,926,816 | \$0 | \$0 |
| OTAL, ALL GENERAL REVENUE | \$11,734,564 | \$11,926,817 | \$11,926,816 | \$0 | \$0 |
| RAND TOTAL | \$11,734,564 | \$11,926,817 | \$11,926,816 | \$0 | \$0 |
| | | | | | |
| ULL-TIME-EQUIVALENT POSITIONS | | | | | |
| | | | | | |
| | | | | | |
| OTAL, ADJUSTED FTES | | | | | |

2.B. Summary of Base Request by Method of Finance

9/18/2020 11:00:46AM 87th Regular Session, Agency Submission, Version 1

Automated Budget and Evaluation System of Texas (ABEST)

964 Agency code: Agency name: **Trinity Valley Community College**

Req 2022 Exp 2019 Req 2023 METHOD OF FINANCING Est 2020 **Bud 2021**

NUMBER OF 100% FEDERALLY FUNDED FTEs

2.F. Summary of Total Request by Strategy

87th Regular Session, Agency Submission, Version 1

TIME: 11:00:46AM Automated Budget and Evaluation System of Texas (ABEST) **Trinity Valley Community College** Base Base **Exceptional** Exceptional **Total Request Total Request** \$0 \$0 \$0 \$0 \$0 \$0 0 0 0 0 0 0 0 0 0 0 0 0 **\$0 \$0 \$0 \$0 \$0 \$0 \$0 \$0 \$0 \$0 \$0 \$0**

DATE:

9/18/2020

TOTAL, AGENCY RIDER APPROPRIATIONS REQUEST

Agency code:

1 Provide Instruction

Goal/Objective/STRATEGY

1 CORE OPERATIONS

3 CONTACT HOUR FUNDING

TOTAL, GOAL 1

2 SUCCESS POINTS

TOTAL, AGENCY STRATEGY REQUEST

964

1 Provide Administration and Instructional Services

Agency name:

\$0 \$0 \$0 \$0 \$0 \$0 GRAND TOTAL, AGENCY REQUEST

2.F. Summary of Total Request by Strategy

87th Regular Session, Agency Submission, Version 1 Automated Budget and Evaluation System of Texas (ABEST) DATE: 9/18/2020 TIME: 11:00:46AM

| Agency code: | 964 | Agency name: Tr | rinity Valley Community College | | | | | _ |
|-------------------|-------------|-----------------|---------------------------------|------|-------------|-------------|----------------------|----------------------|
| | | | Base | Base | Exceptional | Exceptional | Total Request | Total Request |
| Goal/Objective/S | TRATEGY | | | | | | | |
| General Revenue F | unds: | | | | | | | |
| 1 General Re | evenue Fund | | \$0 | \$0 | \$0 | \$0 | \$0 | \$0 |
| | | | \$0 | \$0 | \$0 | \$0 | \$0 | \$0 |
| TOTAL, METH | OD OF FINA | NCING | \$0 | \$0 | \$0 | \$0 | \$0 | \$0 |

FULL TIME EQUIVALENT POSITIONS

87th Regular Session, Agency Submission, Version 1 Automated Budget and Evaluation System of Texas (ABEST)

964 Trinity Valley Community College

GOAL: 1 Provide Instruction

OBJECTIVE: 1 Provide Administration and Instructional Services

Service Categories:

Income: A.2

STRATEGY: 1 Core Operations

Service: 19

Age: B.3

| CODE DESCRIPTION | Exp 2019 | Est 2020 | Bud 2021 | BL 2022 | (1) BL 2023 |
|---|-----------|-----------|-----------|------------|----------------|
| | | | | | |
| Objects of Expense: | | | | | |
| 1001 SALARIES AND WAGES | \$680,406 | \$680,406 | \$680,406 | \$0 | \$0 |
| TOTAL, OBJECT OF EXPENSE | \$680,406 | \$680,406 | \$680,406 | \$0 | \$0 |
| Method of Financing: | | | | | |
| 1 General Revenue Fund | \$680,406 | \$680,406 | \$680,406 | \$0 | \$0 |
| SUBTOTAL, MOF (GENERAL REVENUE FUNDS) | \$680,406 | \$680,406 | \$680,406 | \$0 | \$0 |
| TOTAL, METHOD OF FINANCE (INCLUDING RIDERS) | | | | \$0 | \$0 |
| TOTAL, METHOD OF FINANCE (EXCLUDING RIDERS) | \$680,406 | \$680,406 | \$680,406 | \$0 | \$0 |

FULL TIME EQUIVALENT POSITIONS:

STRATEGY DESCRIPTION AND JUSTIFICATION:

EXTERNAL/INTERNAL FACTORS IMPACTING STRATEGY:

(1) - Formula funded strategies are not requested in 2022-23 because amounts are not determined by institutions.

87th Regular Session, Agency Submission, Version 1 Automated Budget and Evaluation System of Texas (ABEST)

964 Trinity Valley Community College

GOAL: 1 Provide Instruction

OBJECTIVE: 1 Provide Administration and Instructional Services

Service Categories:

Income: A.2

Age: B.3

STRATEGY:

1 Core Operations

Service: 19

meome. 11

(1)

CODE DESCRIPTION

Exp 2019

Est 2020

Bud 2021

(1) BL 2022

BL 2023

EXPLANATION OF BIENNIAL CHANGE (includes Rider amounts):

| STRATEGY BIENNIAL TOTAL - ALL FUNDS | | BIENNIAL | EXPLAN | NATION OF BIENNIAL CHANGE | |
|-------------------------------------|--------------------------------------|----------|---------------|--|--|
| Base Spending (Est 2020 + Bud 2021) | Baseline Request (BL 2022 + BL 2023) | CHANGE | \$ Amount | Explanation(s) of Amount (must specify MOFs and FTEs) | |
| \$1,360,812 | \$0 \$(1,3 | | \$(1,360,812) | Per LAR instructions for community colleges, no funds requested for 2022-2023. | |
| | | _ | \$(1,360,812) | Total of Explanation of Biennial Change | |

^{(1) -} Formula funded strategies are not requested in 2022-23 because amounts are not determined by institutions.

87th Regular Session, Agency Submission, Version 1 Automated Budget and Evaluation System of Texas (ABEST)

964 Trinity Valley Community College

GOAL: 1 Provide Instruction

STRATEGY:

OBJECTIVE: 1 Provide Administration and Instructional Services

2 Success Points

Service Categories:

Service: 19

\$1,373,732

\$1,373,732

Income: A.2

\$0

\$0

\$0

Age: B.3

\$0

\$0

\$0

| CODE DESCRIPTION | Exp 2019 | Est 2020 | Bud 2021 | (1) BL 2022 | (1) BL 2023 |
|--------------------------|-------------|-------------|-------------|----------------|----------------|
| | | | | | |
| Objects of Expense: | | | | | |
| 1001 SALARIES AND WAGES | \$1,118,273 | \$1,373,732 | \$1,373,732 | \$0 | \$0 |
| TOTAL, OBJECT OF EXPENSE | \$1,118,273 | \$1,373,732 | \$1,373,732 | \$0 | \$0 |
| Method of Financing: | | | | | |
| 1 General Revenue Fund | \$1,118,273 | \$1,373,732 | \$1,373,732 | \$0 | \$0 |

\$1,118,273

\$1,118,273

FULL TIME EQUIVALENT POSITIONS:

STRATEGY DESCRIPTION AND JUSTIFICATION:

SUBTOTAL, MOF (GENERAL REVENUE FUNDS)

TOTAL, METHOD OF FINANCE (INCLUDING RIDERS)

TOTAL, METHOD OF FINANCE (EXCLUDING RIDERS)

EXTERNAL/INTERNAL FACTORS IMPACTING STRATEGY:

\$1,373,732

\$1,373,732

^{(1) -} Formula funded strategies are not requested in 2022-23 because amounts are not determined by institutions.

87th Regular Session, Agency Submission, Version 1 Automated Budget and Evaluation System of Texas (ABEST)

964 Trinity Valley Community College

GOAL: 1 Provide Instruction

DESCRIPTION

OBJECTIVE: 1 Provide Administration and Instructional Services

Service Categories:

Income: A.2

Age: B.3

STRATEGY:

CODE

2 Success Points

Exp 2019

Est 2020

Bud 2021

Service: 19

(1) BL 2022 (1) BL 2023

EXPLANATION OF BIENNIAL CHANGE (includes Rider amounts):

| | STRATEGY BIENNIAL TOTAL - ALL FUNDS | | BIENNIAL | | ANATION OF BIENNIAL CHANGE | |
|---|-------------------------------------|--------------------------------------|---------------|---------------|--|--|
| _ | Base Spending (Est 2020 + Bud 2021) | Baseline Request (BL 2022 + BL 2023) | CHANGE | \$ Amount | Explanation(s) of Amount (must specify MOFs and FTEs) | |
| | \$2,747,464 | \$0 | \$(2,747,464) | \$(2,747,464) | Per LAR instructions for community colleges, no funds requested for 2022-2023. | |
| | | | _ | \$(2,747,464) | Total of Explanation of Biennial Change | |

^{(1) -} Formula funded strategies are not requested in 2022-23 because amounts are not determined by institutions.

87th Regular Session, Agency Submission, Version 1 Automated Budget and Evaluation System of Texas (ABEST)

964 Trinity Valley Community College

GOAL: 1 Provide Instruction

STRATEGY:

OBJECTIVE: 1 Provide Administration and Instructional Services

3 Contact Hour Funding

Service Categories:

Service: 19

Income: A.2

Age: B.3

| CODE DESCRIPTION | Exp 2019 | Est 2020 | Bud 2021 | BL 2022 | (1) BL 2023 |
|---|-------------|-------------|-------------|---------|----------------|
| Objects of Expense: | | | | | |
| 1001 SALARIES AND WAGES | \$9,935,885 | \$9,872,679 | \$9,872,678 | \$0 | \$0 |
| TOTAL, OBJECT OF EXPENSE | \$9,935,885 | \$9,872,679 | \$9,872,678 | \$0 | \$0 |
| Method of Financing: | | | | | |
| 1 General Revenue Fund | \$9,935,885 | \$9,872,679 | \$9,872,678 | \$0 | \$0 |
| SUBTOTAL, MOF (GENERAL REVENUE FUNDS) | \$9,935,885 | \$9,872,679 | \$9,872,678 | \$0 | \$0 |
| TOTAL, METHOD OF FINANCE (INCLUDING RIDERS) | | | | \$0 | \$0 |
| TOTAL, METHOD OF FINANCE (EXCLUDING RIDERS) | \$9,935,885 | \$9,872,679 | \$9,872,678 | \$0 | \$0 |

FULL TIME EQUIVALENT POSITIONS:

STRATEGY DESCRIPTION AND JUSTIFICATION:

EXTERNAL/INTERNAL FACTORS IMPACTING STRATEGY:

(1) - Formula funded strategies are not requested in 2022-23 because amounts are not determined by institutions.

87th Regular Session, Agency Submission, Version 1 Automated Budget and Evaluation System of Texas (ABEST)

964 Trinity Valley Community College

GOAL: 1 Provide Instruction

OBJECTIVE: 1 Provide Administration and Instructional Services

Service Categories:

STRATEGY: 3 Contact Hour Funding

Service: 19 Income: A.2

Age: B.3

CODE DESCRIPTION

Exp 2019

Est 2020

Bud 2021

BL 2022

(1) BL 2023

EXPLANATION OF BIENNIAL CHANGE (includes Rider amounts):

| · | | | TION OF BIENNIAL CHANGE Explanation(s) of Amount (must specify MOFs and FTEs) | |
|--------------|-------------|---|---|--|
| \$19,745,357 | \$0 | | \$(19,745,357) | Per LAR instructions for community colleges, no funds requested for 2022-2023. |
| | | - | \$(19,745,357) | Total of Explanation of Biennial Change |

^{(1) -} Formula funded strategies are not requested in 2022-23 because amounts are not determined by institutions.

87th Regular Session, Agency Submission, Version 1 Automated Budget and Evaluation System of Texas (ABEST)

| SUMMARY TOTALS: | | | | | |
|--|--------------|--------------|--------------|------------|------------|
| OBJECTS OF EXPENSE: | \$11,734,564 | \$11,926,817 | \$11,926,816 | \$0 | \$0 |
| METHODS OF FINANCE (INCLUDING RIDERS): | | | | \$0 | \$0 |
| METHODS OF FINANCE (EXCLUDING RIDERS): | \$11,734,564 | \$11,926,817 | \$11,926,816 | \$0 | \$0 |
| FULL TIME EQUIVALENT POSITIONS: | | | | | |

^{(1) -} Formula funded strategies are not requested in 2022-23 because amounts are not determined by institutions.

Schedule 3C: Group Insurance Data Elements (Community Colleges)

87th Regular Session, Agency Submission, Version 1 Automated Budget and Evaluation System of Texas (ABEST)

| | Total I & A Enrollment | Local Non I & A | Total Enrollment |
|---------------------------|---------------------------|-----------------|------------------|
| | | | |
| TULL TIME ACTIVES | | | |
| 1a Employee Only | 161 | 26 | 187 |
| 2a Employee and Children | 50 | 6 | 56 |
| 3a Employee and Spouse | 40 | 3 | 43 |
| 4a Employee and Family | 50 | 3 | 53 |
| 5a Eligible, Opt Out | 3 | 0 | 3 |
| 6a Eligible, Not Enrolled | 3 | 0 | 3 |
| otal for this Section | 307 | 38 | 345 |
| PART TIME ACTIVES | | | |
| 1b Employee Only | 0 | 0 | 0 |
| 2b Employee and Children | 0 | 0 | 0 |
| 3b Employee and Spouse | 0 | 0 | 0 |
| 4b Employee and Family | 0 | 0 | 0 |
| 5b Eligble, Opt Out | 0 | 0 | 0 |
| 6b Eligible, Not Enrolled | 0 | 0 | 0 |
| Cotal for this Section | 0 | 0 | 0 |
| otal Active Enrollment | 307 | 38 | 345 |

Schedule 3C: Group Insurance Data Elements (Community Colleges)

87th Regular Session, Agency Submission, Version 1 Automated Budget and Evaluation System of Texas (ABEST)

| | Total I & A | Local Non I & A | Total Enrollment | |
|-------------------------------|-------------|-----------------|------------------|--|
| | Enrollment | | | |
| | | | | |
| FULL TIME RETIREES by ERS | | | | |
| 1c Employee Only | 0 | 0 | 0 | |
| 2c Employee and Children | 0 | 0 | 0 | |
| 3c Employee and Spouse | 0 | 0 | 0 | |
| 4c Employee and Family | 0 | 0 | 0 | |
| 5c Eligble, Opt Out | 0 | 0 | 0 | |
| 6c Eligible, Not Enrolled | 0 | 0 | 0 | |
| Total for this Section | 0 | 0 | 0 | |
| PART TIME RETIREES by ERS | | | | |
| 1d Employee Only | 0 | 0 | 0 | |
| 2d Employee and Children | 0 | 0 | 0 | |
| 3d Employee and Spouse | 0 | 0 | 0 | |
| 4d Employee and Family | 0 | 0 | 0 | |
| 5d Eligble, Opt Out | 0 | 0 | 0 | |
| 6d Eligible, Not Enrolled | 0 | 0 | 0 | |
| Total for this Section | 0 | 0 | 0 | |
| Total Retirees Enrollment | 0 | 0 | 0 | |
| TOTAL FULL TIME ENROLLMENT | | | | |
| 1e Employee Only | 161 | 26 | 187 | |
| 2e Employee and Children | 50 | 6 | 56 | |
| 3e Employee and Spouse | 40 | 3 | 43 | |
| 4e Employee and Family | 50 | 3 | 53 | |
| 5e Eligble, Opt Out | 3 | 0 | 3 | |
| 6e Eligible, Not Enrolled | 3 | 0 | 3 | |
| Total for this Section | 307 | 38 | 345 | |

Schedule 3C: Group Insurance Data Elements (Community Colleges)

87th Regular Session, Agency Submission, Version 1 Automated Budget and Evaluation System of Texas (ABEST)

| | Total I & A Enrollment | Local Non I & A | Total Enrollment | |
|-------------------------------|---------------------------|-----------------|------------------|--|
| | | | | |
| TOTAL ENROLLMENT | | | | |
| 1f Employee Only | 161 | 26 | 187 | |
| 2f Employee and Children | 50 | 6 | 56 | |
| 3f Employee and Spouse | 40 | 3 | 43 | |
| 4f Employee and Family | 50 | 3 | 53 | |
| 5f Eligble, Opt Out | 3 | 0 | 3 | |
| 6f Eligible, Not Enrolled | 3 | 0 | 3 | |
| Total for this Section | 307 | 38 | 345 | |

6.G. HOMELAND SECURITY FUNDING SCHEDULE - PART C - COVID-19 RELATED EXPENDITURES

DATE: TIME: 9/18/2020 11:00:47AM

87th Regular Session, Agency Submission, Version 1 Automated Budget and Evaluation System of Texas (ABEST)

Agency code:

964

Agency name:

Trinity Valley Community College

| CODE | DESCRIPTION | Exp 2019 | Est 2020 | Bud 2021 | BL 2022 | BL 2023 |
|------------|---|------------|-------------|----------|------------|---------|
| OBJECTS O | FEXPENSE | | | | | |
| 1001 S | SALARIES AND WAGES | \$0 | \$1,391,179 | \$0 | \$0 | \$0 |
| TOTAL, OBJ | JECTS OF EXPENSE | \$0 | \$1,391,179 | \$0 | \$0 | \$0 |
| METHOD O | F FINANCING | | | | | |
| 325 (| CORONAVIRUS RELIEF FUND | | | | | |
| | CFDA 84.425.119, COV19 Education Stabilization Fund | \$0 | \$1,391,179 | \$0 | \$0 | \$0 |
| | Subtotal, MOF (Federal Funds) | \$0 | \$1,391,179 | \$0 | \$0 | \$0 |
| TOTAL, ME | THOD OF FINANCE | \$0 | \$1,391,179 | \$0 | \$0 | \$0 |

FULL-TIME-EQUIVALENT POSITIONS

NO FUNDS WERE PASSED THROUGH TO LOCAL ENTITIES

NO FUNDS WERE PASSED THROUGH TO OTHER STATE AGENCIES OR INSTITUTIONS OF HIGHER EDUCATION

USE OF HOMELAND SECURITY FUNDS

Coronavirus Aid, Relief, and Economic Security (CARES) Act expenditures for students (food, housing, course materials, technology, health care, and child care) and institutional (equipment, postage, personal protective equipment, disinfectant supplies, dorm refunds, and board refunds).

6.G. HOMELAND SECURITY FUNDING SCHEDULE - PART C - COVID-19 RELATED EXPENDITURES

Funds Passed through to Local Entities

DATE: TIME:

9/18/2020 11:00:47AM

87th Regular Session, Agency Submission, Version 1 Automated Budget and Evaluation System of Texas (ABEST)

Agency code: 964 Agency name: Trinity Valley Community College

CODE DESCRIPTION Exp 2019 Est 2020 Bud 2021 BL 2022 BL 2023

6.G. HOMELAND SECURITY FUNDING SCHEDULE - PART C - COVID-19 RELATED EXPENDITURES

Funds Passed through to State Agencies

DATE: 9/18/2020 TIME: 11:00:47AM

87th Regular Session, Agency Submission, Version 1 Automated Budget and Evaluation System of Texas (ABEST)

Agency code: 964 Agency name: Trinity Valley Community College

CODE DESCRIPTION Exp 2019 Est 2020 Bud 2021 BL 2022 BL 2023